

Design and Implementation of Speech Recognition Systems

Spring 2013

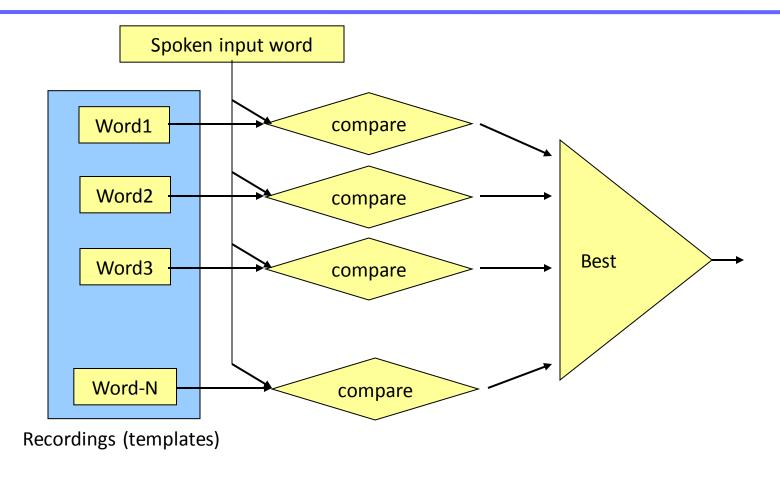
Class 5: Dynamic Time Warping-Recognizing speech 6 Feb 2013

Speech Recognition by Template Matching

- Store "templates" for all words to be recognized
 - Template = example recording
 - Actually feature sequence from example recording
- Compute distance of input test data to all templates, select the closest

Like spellchecking

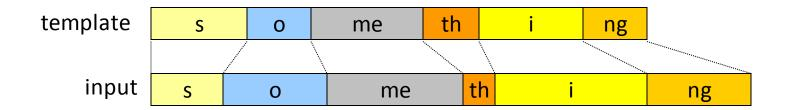
Isolated word Speech Recognition



• Isolated word recognition scenario

Speech Recognition as Template Matching

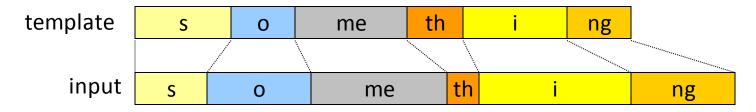
• Problem: Input and template may be different lengths



- Worse the change in length may not be uniform
- Must nevertheless be able to say that the distance between the two above examples is small
 - Like string matching

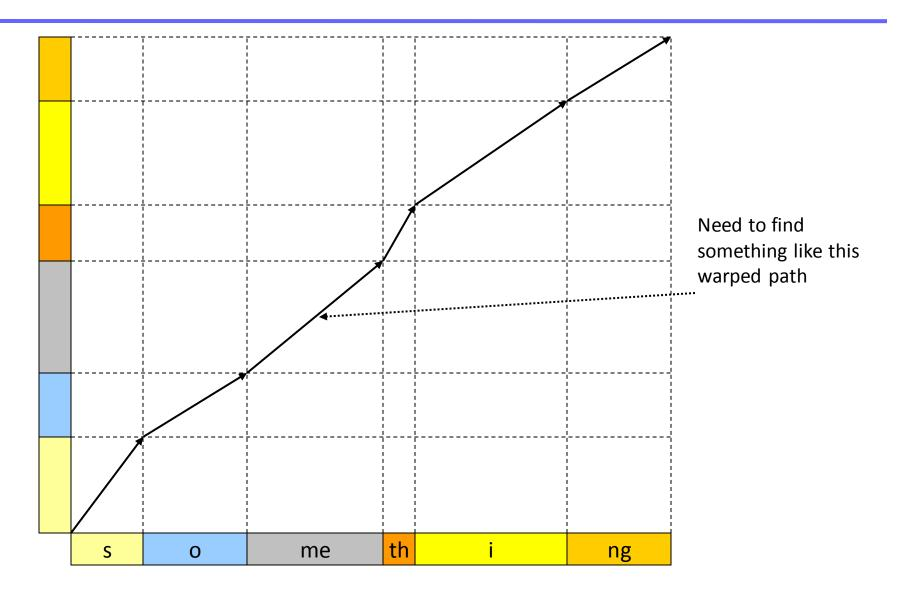
DTW: DP for Speech Template Matching

- Back to template matching for text: dynamic time warping
 - Input and templates are sequences of feature vectors instead of letters
- Intuitive understanding of why DP-like algorithm might work to find a best alignment of a template to the input:
 - We need to search for a path that finds the following alignment:



- The DP algorithm for text permits such alignments
- Consider the 2-D matrix of template-input frames of speech

DTW: DP for Speech Template Matching



DTW: Adapting Concepts from DP

- Some concepts from string matching need to be adapted to this problem
 - What are the allowed set of transitions in the search trellis?
 - What are the edge and local node costs?
 - Nodes can also have costs
- Once these questions are answered, we can apply essentially the same DP algorithm to find a minimum cost match (path) through the search trellis

DTW: Adapting Concepts from DP

• What transitions are allowed...

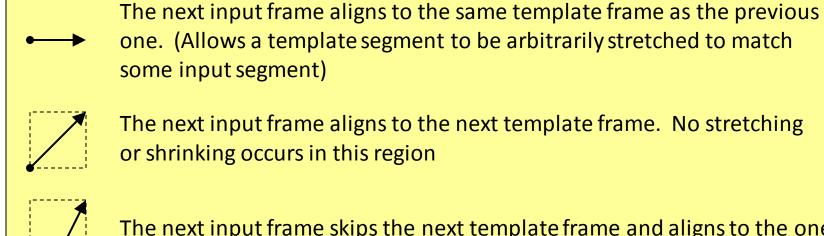
• What is a "score"?

DTW: Determining Transitions

- Transitions must account for *stretching* and *shrinking* of speech segments
 - To account for varying speech rates
- Unscored "Insertions" disallowed
 - Every input frame must be matched to *some* template frame
 - Different from Levenshtein distance computation where symbols were compared only at diagonal transitions
- For meaningful comparison of two different path costs, their lengths must be kept the same
 - So, every input frame is to be aligned to a template frame *exactly* once
 - Vertical transitions (mostly) disallowed

DTW: Transitions

Typical transitions used in DTW for speech:



The next input frame skips the next template frame and aligns to the one after that. Allows a template segment to be shrunk (by at most ½) to match some input segment

• Note that all transitions move one step to the right, ensuring that each input frame gets used exactly once along any path

Levenshtein vs. DTW: Transitions

LEVENSHTEIN

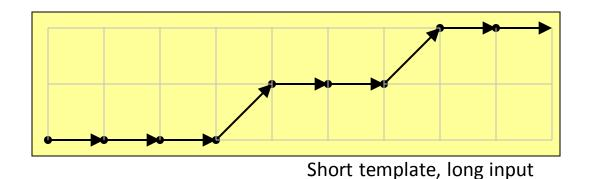
- Horizontal transition, no symbol comparison
- Diagonal transition:Symbols are compared
- Vertical transition: no symbol comparison

• DTW

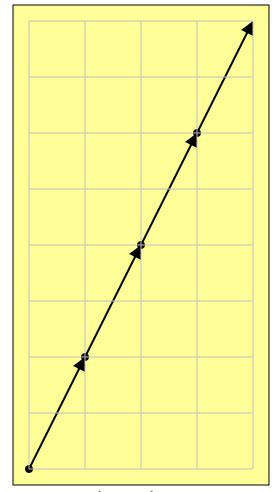
- Horizontal: symbol must be compared
- Diagonal: Two varieties
 - Both require symbol comparison

Vertical: Disallowed

DTW: Use of Transition Types



Approx. equal length template, input



Long template, short input

DTW: Other Transition Choices

- Other transition choices are possible:
 - Skipping more than one template frame (greater shrink rate)
 - Vertical transitions: the same input frame matches more than one template frame
 - This is less often used, as it can lead to different path lengths, making their costs not easily comparable

DTW: Local Edge and Node Costs

- Typically, there are no edge costs; any edge can be taken with no cost
- Local node costs measure the dissimilarity or distance between the respective input and template frames
- Since the frame content is a multi-dimensional feature-vector, what dissimilarity measure can we use?
- A simple measure is *Euclidean distance*; *i.e.* geometrically how far one point is from the other in the multi-dimensional vector space
 - For two vectors $X = (x_1, x_2, x_3 \dots x_N)$, and $Y = (y_1, y_2, y_3 \dots y_N)$, the Euclidean distance between them is:

$$\sqrt{\Sigma(\mathbf{x}_i - \mathbf{y}_i)^2}, \ i = 1 ... N$$

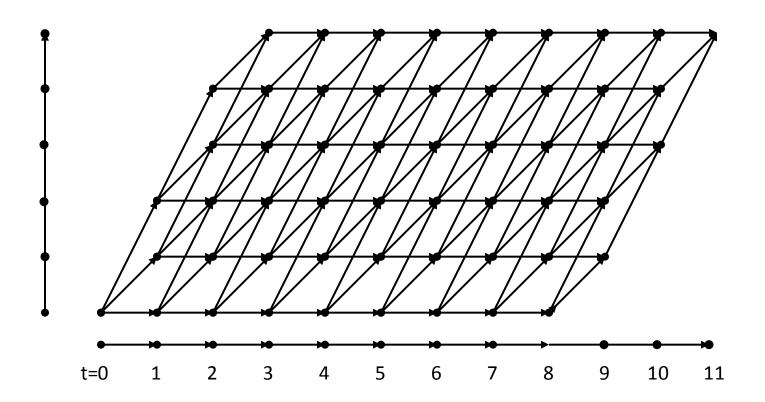
- Thus, if X and Y are the same point, the Euclidean distance = 0
- The farther apart X and Y are, the greater the distance

DTW: Local Edge and Node Costs

- Other distance measure could also be used:
 - Manhattan metric or the L1 norm: $\Sigma |A_i B_i|$
 - Weighted Minkowski norms: $(\Sigma w_i | A_i B_i|^n)^{1/n}$

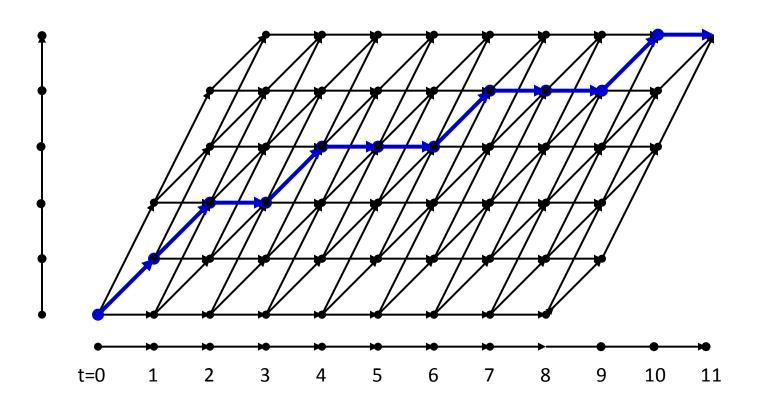
DTW: Overall algorithm

- The transition structure and local edge and node costs are now defined
- The search trellis can be realized and the DP algorithm applied to search for the minimum cost path, as before
 - Example trellis using the transition types shown earlier:



DTW: Overall algorithm

- The best path score can be computed using DP as before
 - But the best path score must now consider both node and edge scores
 - Each node is a comparison of a vector from the data against a vector from the template



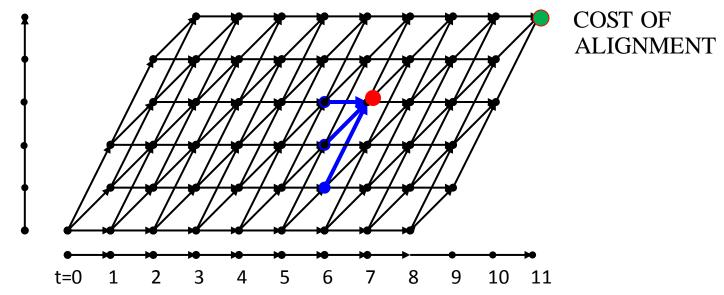
DTW: Overall Algorithm

- $P_{i,j}$ = best path cost from origin to node [i,j]
 - *i*-th template frame aligns with *j*-th input frame
- $C_{i,j}$ = local node cost of aligning template frame i to input frame j

$$P_{i,j} = \min (P_{i,j-1} + C_{i,j}, P_{i-1,j-1} + C_{i,j}, P_{i-2,j-1} + C_{i,j})$$

$$= \min (P_{i,j-1}, P_{i-1,j-1}, P_{i-2,j-1}) + C_{i,j}$$

Edge costs are 0 in above formulation



DTW: Overall Algorithm

- If the template is m frames long and the input is n frames long, the best alignment of the two has the cost = $P_{m,n}$
- The computational is proportional to:

M x N x 3, where

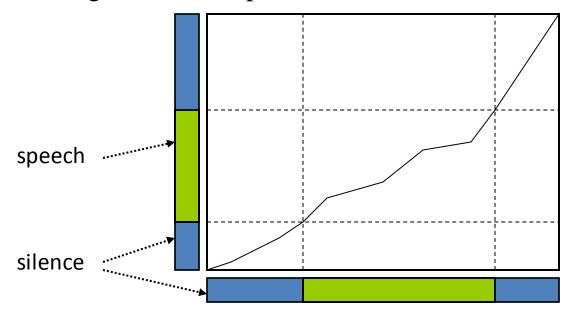
M = No. of frames in the template

N = No. of frames in the input

3 is the number of incoming edges per node

Handling Surrounding Silence

• The DTW algorithm automatically handles any silence region surrounding the actual speech, within limits:



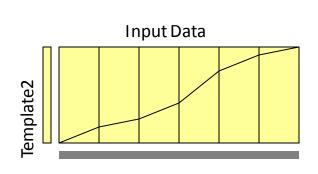
- But, the transition structure does not allow a region of the template to be shrunk by more than ½!
 - Need to ensure silences included in recording are of generally consistent lengths, or allow other transitions to handle a greater "warp"

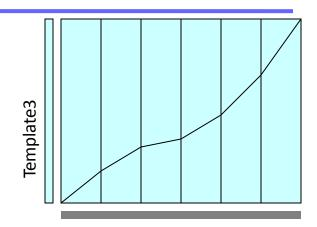
Isolated Word Recognition Using DTW

- We now have all ingredients to perform isolated word recognition of speech
- "TRAINING": For each word in the vocabulary, pre-record a spoken example (its template)
- RECOGNITION of a given recording:
 - For each word in the vocabulary
 - Measure distance of recording to template using DTW
 - Select word whose template has smallest distance

Recognition







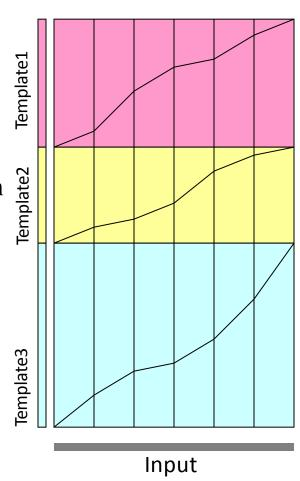
- For each template:
 - Create a trellis against data
 - Figure above assumes 7 vectors in the data
 - Compute the cost of the best path through the trellis
- Select word corresponding to template with lowest best path cost

Time Synchronous Search

- Match all templates Synchronously
- STACK trellises for templates above one another
 - Every template match is started simultaneously and stepped through the input in lock-step fashion
 - Hence the term *time synchronous*

Advantages

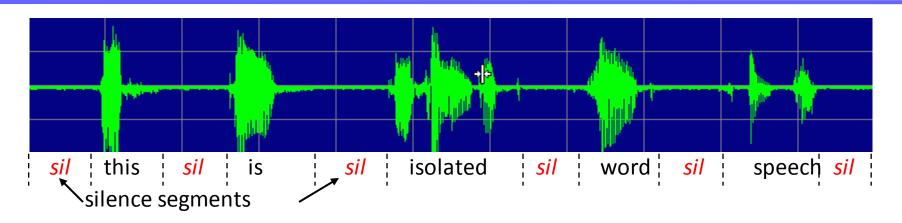
- No need to store the entire input for matching with successive templates
- Enables realtime: Matching can proceed as the input arrives
- Enables *pruning* for computational efficiency



Example: Isolated Speech Based Dictation

- We could, in principle, almost build a large vocabulary isolated-word dictation application using the techniques learned so far
- Training: Record templates (i.e. record one or more instance) of each word in the vocabulary
- Recognition
 - Each word is spoken in isolation, *i.e.* silence after every word
 - Each isolated word compared to all templates
 - Accuracy would probably be terrible
- Problem: How to detect when a word is spoken?
 - Explicit "click-to-speak", "click-to-stop" button clicks from user, for every word?
 - Obviously extremely tedious
 - Need a speech/silence detector!

Endpointing: A Revision

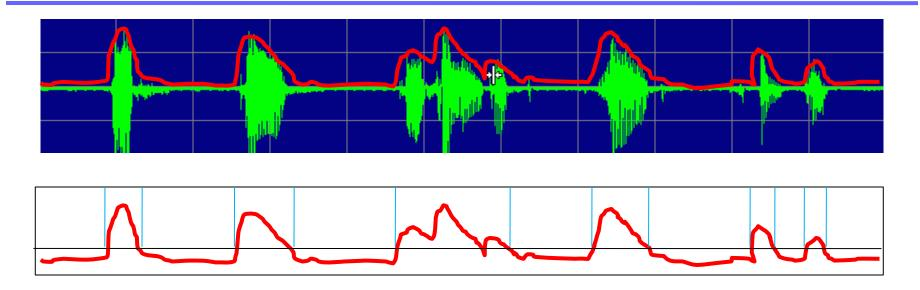


- Goal: automatically detect pauses between words
 - to segment the speech stream into isolated words?
- Such a speech/silence detector is called an *endpointer*
 - Detects speech/silence boundaries (shown by dotted lines)
- Most speech applications use such an endpointer to relieve the user of having to indicate start and end of speech

A Simple Endpointing Scheme

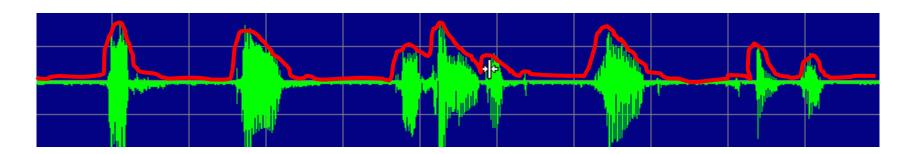
- Based on silence segments having low signal amplitude
 - Usually called *energy-based* endpointing
- Audio is processed as a short sequence of *frames*
 - Exactly as in feature extraction
- The signal *energy* in each frame is computed
 - Typically in *decibels* (dB): $10 \log (\Sigma x_i^2)$, where x_i are the sample values in the frame
- A threshold is used to classify each frame as speech or silence
- The labels are *smoothed* to eliminate spurious labels due to noise
 - E.g. minimum silence and speech segment length limits may be imposed
 - A very short speech segment buried inside silence may be treated as silence
- The above should now make sense to you if you've completed the feature computation code

Speech-Silence Detection: Endpointer



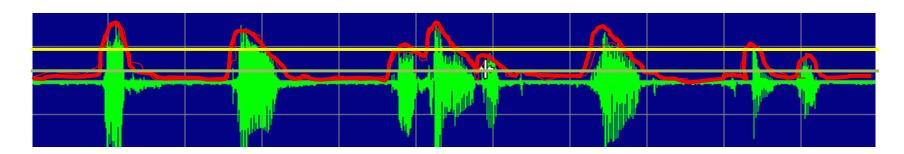
- The computed "energy track" shows signal power as a function of time
- A simple threshold can show audio segments
 - Can make many errors though
- What is the optimal threshold?

Speech-Silence Detection: Endpointer



- Optimal threshold: Find average value of latest contiguous non-speech segment of minimum length
- Find average energy value in the segment
 - Avgnoiseegy = 1/Ncontiguous frames * SUM(energy of frames)
- Average noise energy plus threshold = speech threshold
 - Egy > alpha*Avgnoiseegy
 - Alpha typically > 6dB

Speech-Silence Detection: Endpointer



- Alternative strategy: TWO thresholds
 - Onset of speech shows sudden increase in energy
- Onset threshold: avgnoiseegy*alpha
 - Speech detected if frame energy > onset threshold
 - Alpha > 12dB
- Offset threshold: avgnoiseegy * beta
 - Beta > 6dB
- Speech detected between onset and offset
 - Additional smoothing of labels is still required
 - Typically, detected speech boundaries are shifted to include 200ms of silence either side

Isolated Speech Based Dictation (Again)

• With such an endpointer, we have all the tools to build a complete, isolated word recognition based dictation system, or any other application

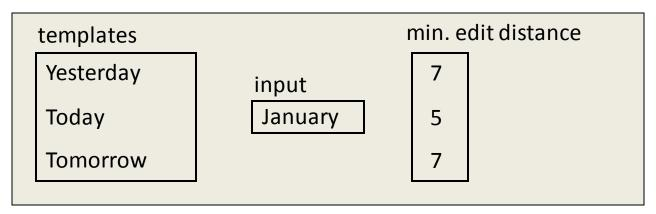
 However, as mentioned earlier, accuracy is a primary issue when going beyond simple, small vocabulary situations

Dealing with Recognition Errors

- Applications can use several approaches to deal with speech recognition errors
- Primary method: improve performance by using better models in place of simple templates
 - We will consider this later
- However, most systems also provide other, orthogonal mechanisms for applications to *deal* with errors
 - Confidence estimation
 - Alternative hypotheses generation (N-best lists)
- We now consider these two mechanisms, briefly

Confidence Scoring

- Observation: DP or DTW will always deliver a minimum cost path, even if it makes no sense
- Consider string matching:



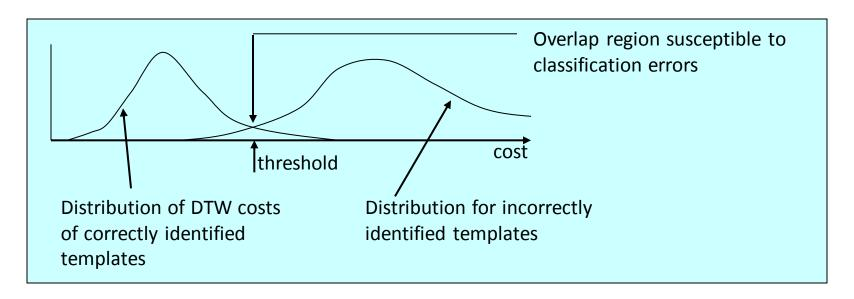
- The template with minimum edit distance will be chosen, even though it is "obviously" incorrect
 - How can the application discover that it is "obviously" wrong?
- *Confidence scoring* is the problem of determining how confident one can be that the recognition is "correct"

Confidence Scoring for String Match

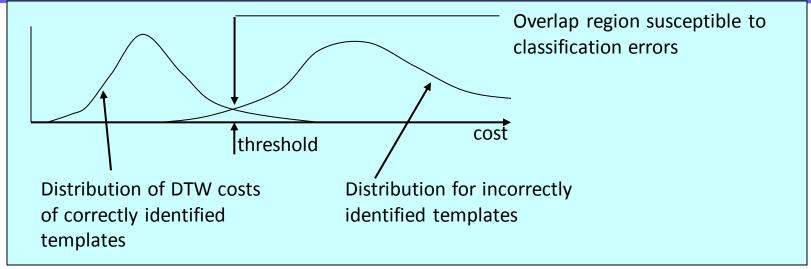
- A simple confidence scoring scheme: Accept the matched template string only if the cost <= some threshold
 - We encountered its use in the spell checking example!
- Accept if no. of errors is below some fixed thresholl
- Or: Accept if cost <= 1 + some fraction (e.g. 0.1) of template string length
 - Templates of 1-9 characters tolerate 1 error
 - Templates of 10-19 characters tolerate 2 errors, etc.
- Easy to think of other possibilities, depending on the application
- Confidence scoring is one of the more application-dependent functions in speech recognition

Confidence Scoring for DTW

- Similar thresholding technique for template matching by DTW?
 - Unlike in string matching, the cost measures are not immediately, meaningfully "accessible" values
 - Need to know range of minimum cost when correctly matched and when incorrectly matched
 - If the ranges do not overlap, one could pick a threshold



Confidence: Procedure



- "Recognize" many many "development" recordings
 - Several will be recognized correctly
 - Others will be recognized wrongly
- Training confidence classifier
 - Distribution of scores of all wrongly recognized utterances
 - Distribution of scores of all correctly recognized utterances
- Confidence on test recording:
 - Option 1: Find optimal threshold for correct vs. wrong
 - Option 2: Compute confidence score = P(test | correct) / P(test | error)

Confidence Scoring for DTW

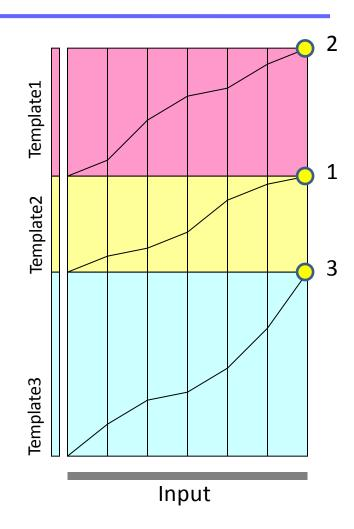
- As with string matching, DTW cost must be *normalized*
 - Use DTW cost / frame of input speech, instead of total DTW cost, before determining threshold
- Cost distributions and threshold have to be determined *empirically*, based on a sufficient collection of test data
- Unfortunately, confidence scores based on such distance measures are not very reliable
 - Too great an overlap between distribution of scores for correct and incorrect templates
 - We will see other, more reliable methods later on

N-best List Generation

- *Example*: Powerpoint catches spelling errors and offers several alternatives as possible corrections
- Example: In the isolated word dictation system, Dragon Dictate, one can select a recognized word and obtain alternatives
 - Useful if the original recognition was incorrect
- Basic idea: identifying not just the best match, but the top so many matches; *i.e.*, the *N-best list*
- Not hard to guess how this might be done, either for string matching or isolated word DTW!
 - (How?)

N-best List

- Match all templates
- RANK the words (templates) by the minimum-cost-path score for the template/trellis
- Return top-N words in order of minimum cost



Improving Accuracy: Multiple Templates

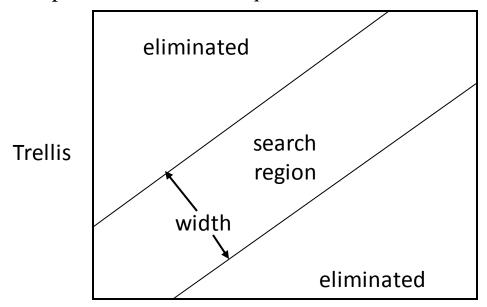
- Problems with using a single exemplar as a template
 - A single template will not capture all variations in the manner of saying a word
 - Works poorly even for a single speaker
 - Works very poorly across different speakers
- Use multiple templates for each word to handle the variations
 - Preferably collected from several speakers
- Template matching algorithm is easily modified
 - Simply match against all available templates and pick the best
- However, computational cost of matching increases linearly with the number of available templates

Reducing Search Cost: Pruning

- Reducing search cost implies reducing the size of the lattice that has to be evaluated
- As in string matching, there are several ways to accomplish this
 - Reducing the size of the models (templates)
 - E.g. replacing the multiple templates for a word by a single, average one
 - Reducing allowed transitions
 - Eliminating parts of the lattice from consideration altogether
 - search pruning, or just pruning
 - We consider search pruning first
- Basic consideration in pruning: As long as the best cost path is not eliminated by pruning, we obtain the same result

Pruning by Limiting Search Paths

- Assume that the input and the *best matching* template do not differ significantly from each other
 - For speech, equivalent to assuming the speaking rate is similar for the template and the input
 - The best path matching the two will lie close to the "diagonal"
- Thus, we need not search far off the diagonal. If the search-space "width" is kept constant, cost of search is linear in utterance length instead of quadratic
- However, errors occur if the speaking rate assumption is violated
 - *i.e.* if the template needs to be *warped* more than allowed by the width



Pruning by Limiting Search Paths

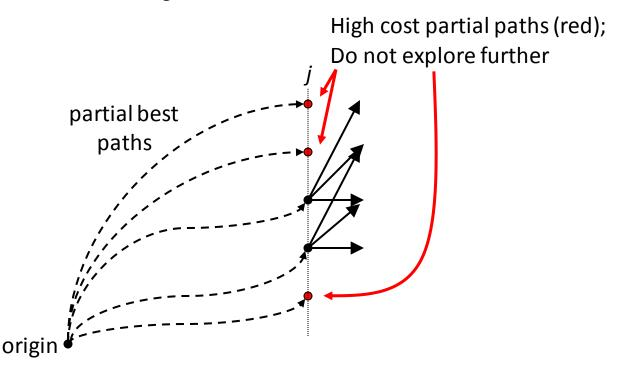
• What are problems with this approach?

Pruning by Limiting Search Paths

- What are problems with this approach?
 - Text: With lexical tree models, the notion of "diagonal" becomes difficult
 - For speech too there is no clear notion of a diagonal in most cases
 - As we shall see later

Pruning by Limiting Path Cost

- *Observation*: Partial paths that have "very high" costs will rarely recover to win
- Hence, poor partial paths can be eliminated from the search:
 - For each frame *j*, after computing all the trellis nodes path costs, determine which nodes have too high costs
 - Eliminate them from further exploration
 - (Assumption: In any frame, the best partial path has low cost)
- Q: How do we define "high cost"?



Pruning by Limiting Path Cost

- As with confidence scoring, one *could* define high path cost as a value worse than some fixed threshold
 - But, as already noted, absolute costs are unreliable indicators of correctness
 - Moreover, path costs keep increasing monotonically as search proceeds
 - Recall the path cost equation

$$P_{i,j} = \min (P_{i,j-1}, P_{i-1,j-1}, P_{i-2,j-1}) + C_{i,j}$$

Fixed threshold will not work

Pruning: Relative Fixed Beam

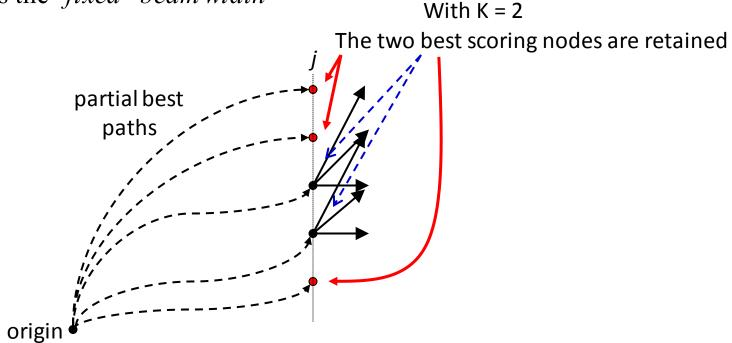
- *Solution*: In each frame *j*, retain only the best K nodes *relative to the best cost node in that frame*
 - Note that time synchronous search is very efficient for implementing the above

Advantages:

- Unreliability of absolute path costs is eliminated
- Monotonic growth of path costs with time is also irrelevant

Pruning: Fixed Width Pruning

- Retain only the K best nodes in any column
 - K is the "fixed" beam width



Fixed Width Pruning

Advantages

- Very predictable computation
 - Only K nodes expand out into the future at each time.

Disadvantage

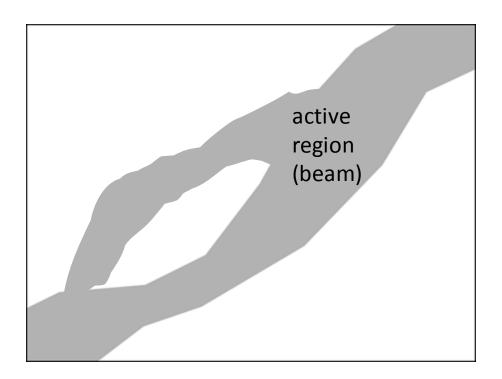
- Will often prune out correct path when there are many similar scoring paths
- In time-synchronous search, will often prune out correct template

Pruning: Beam Search

- In each frame j, set the pruning threshold by a fixed amount T relative to the best cost in that frame
 - *I.e.* if the best partial path cost achieved in the frame is X, prune away all nodes with partial path cost > X+T
 - Note that time synchronous search is very efficient for implementing the above
- Advantages:
 - Unreliability of absolute path costs is eliminated
 - Monotonic growth of path costs with time is also irrelevant
- Search that uses such pruning is called *beam search*
 - This is the most widely used search optimization strategy
- The relative threshold T is usually called "relative beam width" or just beam width or beam

Beam Search Visualization

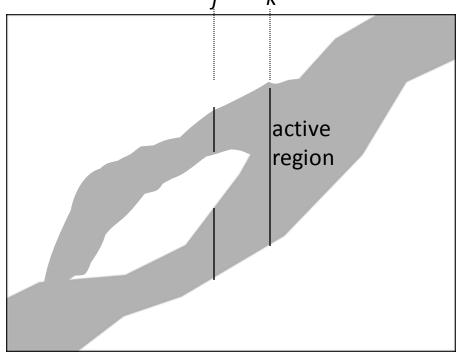
- The set of lattice nodes actually evaluated is the *active* set
- Here is a typical "map" of the *active region*, aka *beam* (confusingly)



• Presumably, the best path lies somewhere in the active region

Beam Search Efficiency

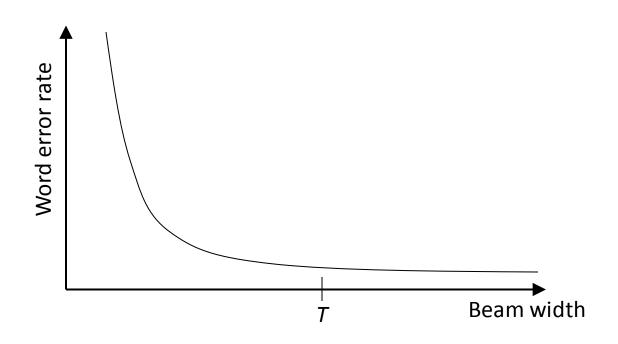
- Unlike the fixed width approach, the computation reduction with beam search is unpredictable
 - The set of *active nodes* at frames *j* and *k* is shown by the black lines
- However, since the active region can follow any warping, it is likely to be relatively more efficient than the fixed width approach



Determining the Optimal Beam Width

- Determining the optimal beam width to use is crucial
 - Using too narrow or tight a beam (too low T) can prune the best path and result in too high a match cost, and errors
 - Using too large a beam results in unnecessary computation in searching unlikely paths
 - One may also wish to set the beam to limit the computation (e.g. for real-time operation), regardless of recognition errors
- Unfortunately, there is no mathematical solution to determining an optimal beam width
- Common method: Try a wide range of beams on some test data until the desired operating point is found
 - Need to ensure that the test data are somehow representative of actual speech that will be encountered by the application
 - The operating point may be determined by some combination of recognition accuracy and computational efficiency

Determining the Optimal Beam Width



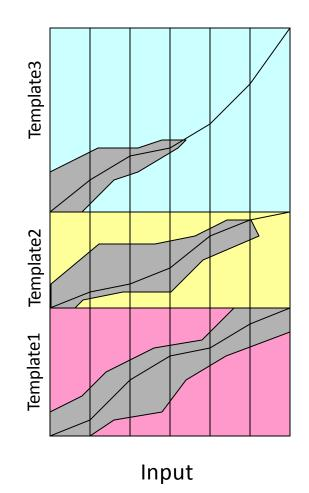
- Any value around the point marked *T* is a reasonable beam for minimizing *word error rate* (WER)
- A similar analysis may be performed based on average CPU usage (instead of WER)

Beam Search Applied to Recognition

- Thus far, we considered beam search to prune search paths within a single template
- However, its strength really becomes clear in actual recognition (*i.e.* time synchronous search through all templates simultaneously)
 - In each frame, the beam pruning threshold is determined from the *globally* best node in that frame (from all templates)
 - Pruning is performed globally, based on this threshold

Beam Search Applied to Recognition

- Advantage of simultaneous timesynchronous matching of multiple templates:
 - Beams can be globally applied to all templates
 - We use the best score of all template frames (trellis nodes at that instant) to determine the beam at any instant
 - Several templates may in fact exit early from contention
- In the ideal case, the computational cost will be independent of the number of templates
 - All competing templates will exit early
 - Ideal cases don't often occur



Pruning and Dynamic Trellis Allocation

- Since any form of pruning eliminates many trellis nodes from being expanded, there is no need to keep them in memory
 - Trellis nodes and associated data structures can be allocated on demand (i.e. whenever they become active)
 - This of course requires some book-keeping overhead
- May not make a big difference in small vocabulary systems
- But pruning is an essential part of all medium and large vocabulary systems
 - The search trellis structures in 20k word applications take up about 10MB with pruning
 - Without pruning, it could require more than 10 times as much!

Recognition Errors Due to Pruning

- Speech recognition invariably contains errors
- Major causes of errors:
 - Inadequate or inaccurate models
 - Templates may not be representative of all the variabilities in speech
 - Search errors
 - Even if the models are accurate, search may have failed because it found a *sub-optimal* path
- How can our DP/DTW algorithm find a sub-optimal path?
 - Because of pruning: it eliminates paths from consideration based on *local* information (the pruning threshold)
- Let W be the best cost word for some utterance, and W' the recognized word (with pruning)
 - In a *full* search, the path cost for W is better than for W'
 - But if W is not recognized when pruning is enabled, then we have a pruning error or search error

Measuring Search Errors

- How much of recognition errors is caused by search errors?
- We can estimate this from a sample test data, for which the correct answer is known, as follows:
 - For each utterance j in the test set, run recognition using pruning and note the best cost C_i obtained for the result
 - For each utterance j, also match the *correct* word to the input *without* pruning, and note its cost C_i
 - If C_i is better than C_i we have a pruning error or search error for utterance j
- Pruning errors can be reduced by lowering the pruning threshold (*i.e.* making it less aggressive)
- Note, however, this does not guarantee that the correct word is recognized!
 - The new pruning threshold may uncover other incorrect paths that perform better than the correct one

Summary So Far

- Dynamic programming for finding minimum cost paths
- Trellis as realization of DP, capturing the search dynamics
 - Essential components of trellis
- DP applied to string matching
- Adaptation of DP to template matching of speech
 - Dynamic Time Warping, to deal with varying rates of speech
- Isolated word speech recognition based on template matching
- Time synchronous search
- Isolated word recognition using automatic endpointing
- Dealing with errors using confidence estimation and N-best lists
- Improving recognition accuracy through multiple templates
- Beam search and beam pruning